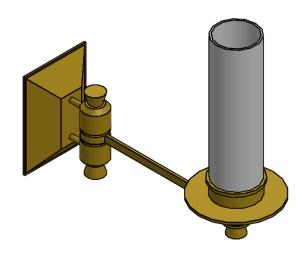


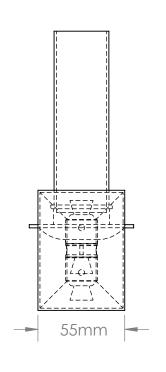
All dimensions MM

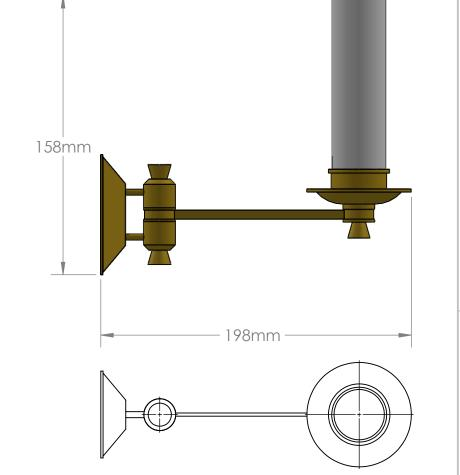
Lamp type: B22 UK, E27 EU, E26 US

Finishes: All finishes available Weight: TO BE CONFIRMED

Lead time:6-8 weeks







PROPRIETARY AND CONFIDENTIAL	
THE INFORMATION CONTAINED IN THIS DRAWING IS THE SOLE PROPERTY OF	
<insert company="" here="" name="">. ANY REPRODUCTION IN PART OR AS A WHOLE WITHOUT THE WRITTEN PERMISSION OF <insert company="" here="" name=""> IS</insert></insert>	NEXT AS
PROHIBITED.	

APPLIC	CATION	DO NOT SCALE DRAWING
NEXT ASSY	USED ON	Bespoke Bespoke
		MATERIAL Bespoke
		INTERPRET GEOMETRIC TOLERANCING PER:
		ANGULAR: MACH± BEND ± TWO PLACE DECIMAL ± THREE PLACE DECIMAL ±
		DIMENSIONS ARE IN INCHES TOLERANCES: FRACTIONAL±
		UNLESS OTHERWISE SPECIFIED:

D:		NAME	DATE	
	DRAWN	SS		
	CHECKED			TITLE: Grove Single Wall Light
	ENG APPR.			
	MFG APPR.			
	Q.A.			
	COMMENTS:			
				SIZE DWG. NO.

SIZE DWG. NO. REV

SCALE: 1:5 WEIGHT: SHEET 1 OF 1

•

A

В